****** BB Biotech

Factsheet

German stock exchange (Xetra)

Marketing document

Investment focus

BB Biotech actively invests worldwide in fast growing companies developing and marketing innovative biotech drugs. At least 90% of its shareholdings must be in listed companies, while always holding more than 50% of its assets in equity investments. The target portfolio of BB Biotech will generally consist of 20 to 35 participations. Large positions will be taken in five to eight companies, the top holdings. Together they will account for no more than two-thirds of the portfolio and no single position will have a weighting greater than 25% of portfolio investments. Due to their substantial portfolio weighting, the top holdings should be generating both revenues and income. The portfolio's smaller participations are companies with promising drug candidates in their R&D pipelines. Investments are selected according to a thorough, multi-level due diligence process, with a particular focus placed on the analysis of financial parameters, the respective competitive environment, the development pipeline, the patent portfolio, and end-client perception. ESG factors are taken into consideration while implementing the aforementioned investment objectives.

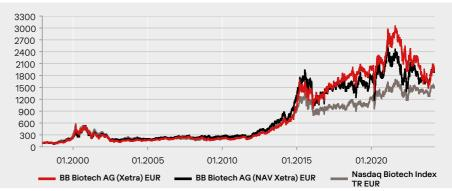
Facts

Share price	EUR 46.90
Net Asset Value (NAV)	EUR 46.40
Premium/(Discount)	1.1%
Market capitalization	EUR 2'598.3 mn
Investment manager	Bellevue Asset Management AG
AIC sector	Biotechnology
Benchmark (BM)	Nasdaq Biotech Index TR
Foundation	16.11.1993
Fiscal year end	31.12
Financial reports	Quarterly
Bloomberg	BBZA GY Equity
Valor	3838999
ISIN code	CH0038389992
WKN	AONFN3
Legal structure	Incorporate company
Share type	Registered shares
Share structure	55.4 mn
Management fee	All-in 1.10%
EU SFDR 2019/2088	Article 8

Key figures

Beta	1.29
Correlation	0.92
Volatility	32.1%
Tracking Error	14.23
Active Share	84.12
Sharpe Ratio	-0.04
Information Ratio	-0.11
Jensen's Alpha	-1.59

Indexed performance since launch



Cumulative & annualised performance

Cumulative

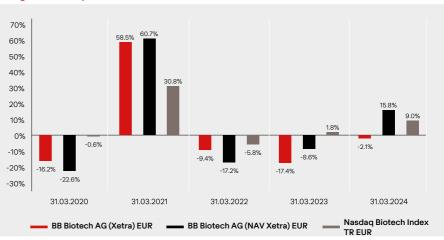
Annualised

	1M	YTD	1Y	ЗY	5Y	10Y	ITD	1Y	ЗY	5Y	10Y	ITD
Share	1.8%	7.6%	-2.1%	-26.7%	-2.7%	199.5%	1862.8%	-2.1%	-9.8%	-0.5%	11.6%	12.0%
NAV	-1.3%	6.3%	15.8%	-12.3%	9.0%	164.9%	1846.4%	15.8%	-4.3%	1.7%	10.2%	11.9%
BM	0.2%	4.1%	9.0%	4.5%	35.9%	142.1%	1426.9%	9.0%	1.5%	6.3%	9.2%	10.9%

Annual performance

	2019	2020	2021	2022	2023	YTD
Share	23.4%	18.1%	13.3%	-19.0%	-15.2%	7.6%
NAV	28.1%	24.8%	-7.8%	-6.7%	-1.3%	6.3%
BM	27.6%	16.1%	7.4%	-4.5%	1.3%	4.1%

Rolling 12-month-performance



Source: BB Biotech AG, 31.03.2024; all figures in EUR %, total return-methodology

Past performance is not a reliable indicator of future results and can be misleading. Changes in the rate of exchange may have an adverse effect on prices and incomes. All performance figures reflect the reinvestment of dividends and do not take into account the commissions and costs incurred on the issue and redemption of shares, if any. The reference benchmark is used for performance comparison purposes only (dividend reinvested). No benchmark is directly identical to the investment company, thus the performance of a benchmark is not a reliable indicator of future performance of BB Biotech it is compared to. There can be no assurance that a return will be achieved or that a substantial loss of capital will not be incurred.

MARCH 2024

Source: BB Biotech AG, 31.03.2024;

Calculation based on the Net Asset Value (NAV) over the last 3 years.

Top 10 positions

13.9%
10.1%
10.0%
8.3%
7.0%
6.0%
5.3%
4.6%
4.3%
3.3%
72.8%
29

Sector breakdown

Small Molecule	51.4%
RNA	25.9%
Antibody	19.6%
Gene- and cell therapy	3.1%

Currency breakdown

USD	
-----	--

Market commentary

In March BB Biotech's share price was positive by 3.9% (in CHF and adjusted for the dividend paid out in March) and Net Asset Value was negative by 1.6% (in USD and adjusted for the dividend paid out in March) during the same period. The Nasdaq Biotech Index was flat in the same time period.

At BB Biotech's Annual General Meeting on March 21, the shareholders approved all agenda items. Dr. Thomas von Planta, former member of the Board of Directors, was elected as the new Chairman of the Board of Directors, succeeding Dr. Erich Hunziker, who did not stand for re-election. In addition, Camilla Soenderby was elected as a new member of the Board of Directors. The shareholders re-elected the current Board members Dr. Clive Meanwell, Laura Hamill, Dr. Pearl Huang and Prof. Dr. Mads Krogsgaard Thomsen for a further one-year term of office.

We have highlighted some of the latest news from our portfolio companies below.

Esperion Therapeutics (+6.8%, in USD) announced on March 22 that the FDA has approved broad new label expansions for NEXLETOL® tablets and NEXLIZET® tablets based on positive outcomes data that include indications for cardiovascular risk reduction and expanded LDL-C lowering in both primary and secondary prevention patients. In addition, the enhanced labels support the use of NEXLETOL and NEXLIZET either alone or in combination with statins. They also include new indications for primary hyperlipidemia, alone or in combination with a statin, and are the only LDL-C lowering non-statin drugs indicated for primary prevention patients.

Ionis Pharmaceuticals (-4.1 %, in USD) announced on March 13 positive results from a Phase II study of ION224, an investigational antisense inhibitor in development for the treatment of metabolic dysfunction-associated steatohepatitis (MASH), previously referred to as nonal-coholic steatohepatitis (NASH). The study met its primary endpoint at both doses (120 mg and 90 mg), achieving liver histologic improvement, and also met the important secondary endpoint of MASH resolution.

Argenx (+3.6%, in USD) announced on March 26 that Japan's Ministry of Health, Labour and Welfare approved VYVGART (efgartigimod alfa) for intravenous (IV) use in adults with primary immune thrombocytopenia (ITP). ITP is a severe, debilitating autoimmune disease, and ITP patients typically experience a significantly lower quality of life.

Outlook

100.0%

We continue to believe that 2024 will include multiple catalysts for the sector and for BB Biotech's portfolio companies, including product launches, important clinical trial results, licensing deals and M&A activity. We remain optimistic about the long-term development for BB Biotech*s portfolio companies.

Source: BB Biotech AG, 31.12.2023; For illustrative purposes only. Holdings and allocations are subject to change. Any reference to a specific company or security does not constitute a recommendation to buy, sell, hold or directly invest in the company or securities. Where the Sub-Fund is denominated in a currency other than an investor's base currency, changes in the rate of exchange may have an adverse effect on price and income.

Risk and return profile

The investment company's objective is to generate attractive and competitive capital growth in the long term. It is therefore particularly suited to investors with an investment horizon of at least 5 years who want to selectively diversify their portfolio with investments in the biotechnology sector and who are willing to accept the equity risks typical of this sector.

Target market

The investment company is suitable for retail and professional investors in Switzerland as well as for professional and semi-professional investors in Germany and professional investors in the UK.

Board of Directors

Dr. Thomas von Planta (president) Dr. Clive Meanwell Dr. Pearl Huang Laura Hamill Camilla Soenderby Prof. Dr. Mads Krogsgaard Thomsen

Investor Relations





Investor Relations

+44 7557 048 57

cmi@bellevue.ch

Dr. Silvia Siegfried-Schanz Investor Relations +41 44 267 72 66 ssc@bellevue.ch



Maria-Grazia Alderuccio Investor Relations +41 44 267 67 14 mga@bellevue.ch

Benefits

- Unique opportunity for European investors to access the global biotech sector, a non-cyclical growth industry that is strongly supported by increasing demand, driven by demographic trends and life style changes.
- New innovative drugs and technologies are powering sustainable momentum in the biotech sector.
- Focus on a diversified portfolio of profitable companies as well as small and midcap companies with strong pipelines.
- Management Team with strong scientific and medical expertise. Renowned Board of Directors.
- Attractive dividend policy; Dividend payment of 5% p.a.

Sustainability Profile - ESG

MSCI ESG Rating (AAA - CCC):

Inherent risks

- BB Biotech actively invests in equities. Equities are subject to strong price fluctuations and so are also exposed to the risk of price losses.
- Biotech equities can be subject to sudden substantial price movements owning to market, sector or company factors.
- BB Biotech invests in foreign currencies, which means a corresponding degree of currency risk against the reference currency.
- The price investors pay or receive, like other listed shares, is determined by supply and demand and may be at a discount or premium to the underlying net asset value of the Company.
- BB Biotech may take a leverage of up to 15%, which may lead to even higher price movements compared to the underlying market.

BBB Coverage:

96%

EU SFDR 2019/2088 product cat	teg	ory: Article	8		
Exclusions:		ESG Risk Analys	sis:	Stewardship:	
Compliance UNGC, HR, ILO	0	ESG-Integration	n 🕜	Engagement	\bigcirc
Norms-based exclusions	0			Proxy Voting	\bigcirc
Controversial weapons	0				
Key Figures:	_				
CO ₂ -intensity (t CO ₂ /mn USD sale	es):		34.5 (Low)	Coverage:	97%

Based on portfolio data as per 31.03.2024; - ESG data base on MSCI ESG Research and are for information purposes only; compliance with global norms according to the principles of UN Global Compact (UNGC), UN Guiding Principles for Business and Human Rights (HR) and standards of International Labor Organisation (ILO); no involvement in controversial weapons; norms-based exclusions based on annual revenue thresholds; ESG Integration: Sustainability risks are considered while performing stock research and portfolio construction; Stewardship: Engagement in an active and constructive dialogue with company representatives on ESG aspects as well as exercising voting rights at general meetings of shareholders.MSCI ESG Rating ranges from "leaders" (AAA-AA), "average" (A, BBB, BB) to "laggards" (B, CCC). The CO₂-intensity expresses MSCI ESG Research's estimate of GHG emissions measured in tons of CO, per USD 1 million sales; for further information c.f. www.bellevue.ch/sustainability-at-portfolio-level.

Investment Management Team



Dr. Daniel Koller Head Investment Management Team



Dr. Samuel Croset Investment Management Team



Dallas Webb Investment Management Team



Investment Management Team



Investment Management Team



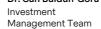
Dr. Olivia Woolley Investment Management Team



Dr. Leonidas Georgiou Investment Management Team



Dr. Can Buldun-Gora





Dr. Maurizio Bernasconi Investment Management Team



Dr. Stephen Taubenfeld Investment Management Team

Bellevue Asset Management AG is responsible for portfolio management, finance, marketing, sales and administration of BB Biotech AG.



Important information

This marketing document relates to BB Biotech AG (hereinafter the "Company"). In Switzerland, the Company is structured as a holding company with fixed capital (SICAF, cf. Art. 110 ff. of the Swiss Collective Investment Schemes Act, "CISA"), but it is not subject to the CISA due to its listing on the SIX Swiss Exchange and the German Stock Exchange (Art. 2 para. 3 and Art. 110 para. 1c CISA); instead the Company is subject to the supervision of the respective stock exchange authorities. This marketing document is issued by Bellevue Asset Management AG, which is an authorized asset manager subject to the supervision of the Swiss Financial Market Supervisory Authority (FINMA) and which acts as the Investment Manager of the Company.

This communication is issued in the UK by Bellevue Asset Management (UK) Ltd, which is authorised and regulated by the Financial Conduct Authority (FRN: 825152). Consequently, this communication is only made available to professional clients and eligible counterparties as defined by the FCA. The rules made under the Financial Services and Markets Act 2000 for the protection of retail clients may not apply. The Financial Services Compensation Scheme is unlikely to be available.

The prospectus, statutes, the annual and quarterly reports, share price information and other data about the Company can be obtained free of charge in English and German from the Company, BB Biotech AG, Schwertstrasse 6, CH-8200 Schaffhausen, from the Investment Manager of the Company, Bellevue Asset Management AG, Seestrasse 16, CH-8700 Küsnacht, or online at <u>www.bbbiotech.ch</u>.

This document is neither directed to, nor intended for distribution to or use by, any person or entity who is a citizen or resident of any locality, state, country or jurisdiction where such distribution, publication, availability or use would be contrary to law or regulation. In particular, it is not intended for distribution to any US person within the meaning of Regulation S of the US Securities Act of 1933, as amended. The information and data presented in this document are not to be considered as an offer to buy or sell or an invitation to buy any securities or financial instruments. The information, opinions and estimates contained in this document reflect a judgment at the original date of release and are subject to change without notice. This information does not take into account the specific or future investment objectives, financial or tax situation or particular needs of any specific recipient and in particular tax treatment depends on individual circumstances and may be subject to change. This document is not to be relied upon in substitution for the exercise of independent judgment. Before making an investment decision, investors are recommended to ascertain if this investment is suitable for them in the light of their financial knowledge and experience, investment goals and financial situation, or to obtain specific advice from an industry professional. The details and opinions contained in this document are not to be considered as a recommendation or as investment advice.

Every investment involves risk, especially with regard to fluctuations in value and return, and investors' capital may be at risk. If the currency of a financial product is different from your reference currency, the return can increase or decrease as a result of currency fluctuations. Past performance is not an indicator of the current or future performance. Any benchmarks/indices cited herein are provided for information purposes only. No benchmark/index is directly comparable to the investment objectives, strategy or the investment universe of the Company. The performance of a benchmark is not an indicator of the Company's past or future performance. Financial transactions should only be undertaken after having carefully studied the current valid prospectus and they are only valid on the basis of the latest version of the prospectus and available annual and quarterly reports. Please take note of the risk factors.

© 2024 MSCI ESG Research LLC. Reproduced by permission. Although Bellevue Asset Management information providers, including without limitation, MSCI ESG Research LLC and its affiliates (the "ESG Parties"), obtain information from sources they consider reliable, none of the ESG Parties warrants or guarantees the originality, accuracy and/or completeness of any data herein. None of the ESG Parties makes any express or implied warranties of any kind, and the ESG Parties hereby expressly disclaim all warranties of merchantability and fitness for a particular purpose, with respect to any data herein. None of the ESG Parties shall have any liability for any errors or omissions in connection with any data herein. Further, without limiting any of the foregoing, in no event shall any of the ESG Parties have any liability for any direct, indirect, special, punitive, consequential or any other damages (including lost profits) even if notified of the possibility of such damages.

Copyright $\textcircled{\mbox{\scriptsize op}}$ 2024 Bellevue Asset Management AG. All rights reserved.